# **BUSINESS SERVICES**



Quarterly Update Second Quarter 2021

# CONTENTS

Key Highlights
Sub-Sector Highlights
Business Process Outsourcing3
HR Services
Information Services
IT Consulting
Marketing Services
Professional Staffing
Specialty Consulting
Market Overview
Enterprise Value to Revenue9
Enterprise Value to EBITDA9
Business Services Sectors: Total Enterprise Value / Revenue
Business Services Sectors: Total Enterprise Value / EBITDA
Temporary Help Services Trends    10
Net Change in U.S. Employment10
SOLIC Business Services Sector Index ("SBSS Index")10
SOLIC Business Services Sector Index ("SBSS Index") - Detailed10
Notes

**RESTRUCTURING • INVESTMENT BANKING • DISTRESSED ASSET SUPPORT SERVICES** 

### BUSINESS SERVICES SECOND QUARTER 2021 KEY HIGHLIGHTS

The SOLIC Business Services Sector Index ("SBSS Index") was up 5.5% in Q2 2021, an impressive performance for most quarters, but significantly below the 18% increase in Q2 experienced by the S&P 500, which was lifted by a strong rebound in energy, financial and hospitality/leisure stocks as the sectors rebounded. The SBSS Index was led by Information Services (+11.1%), Professional Staffing (+9.0%), Business Process Outsourcing (+8.8%), and Marketing Services (+5.5%) reflecting strong demand for labor and operational support as businesses seek to return to pre-pandemic activity. The only sector that experienced a decline was Specialty Consulting (-4.5%), which has been negatively impacted by a drop in corporate bankruptcy filings and turnaround management opportunities. Through YTD June 30 the SBSS Index is up 13% reflecting sustained investor optimism for an overall economic rebound.

M&A during Q2 was extremely active with both strategic and private equity acquisitions occurring in all sectors along with significant investments by venture capital firms in HR outsourcing and digital advertising firms. Overall, the general level of private equity investment across all subsectors continues to astound. Notable transactions from Q2 2021 include:

- Apollo Global Management's acquisition of EmployBridge, one of the largest industrial staffing firms in the U.S. with more than \$2.9 billion in revenue and 400,000 temporary associates working from more than 365 offices in 48 states
- H.I.G. Capital's announced purchase of Oxford Global Resources, a provider of IT, engineering and Life Sciences consultants, from On Assignment, Inc. (NYSE:ASGN) for \$525 million or over 11x EBITDA
- Transworld Systems', a portfolio company of Platinum Equity and Clearlake Capital Group, acquisition of Account Control Technology Holdings, a provider of debt recovery, accounts receivable management, to create one of the largest ARM platforms in the U.S.
- People 2.0's, a portfolio company of TPG Growth, acquisition of TalentWave, a provider of independent contractor compliance and payroll services
- The Blackstone Group's acquisition of Simpli.fi, a developer of programmatic advertising and agency management software designed to simplify digital advertising

We expect M&A activity to remain robust throughout 2021 as strategic acquirors look to position themselves for pandemic growth and institutional investors seek to capture opportunities as the economy continues to strengthen.

We welcome your comments and hope you find our SOLIConnect report informative.



Gregg F Hayood

**Gregory Hagood** Head of Investment Banking Senior Managing Director ghagood@soliccapital.com



**Edward R. Casas** Chairman & CEO Senior Managing Partner ecasas@soliccapital.com

## SUB-SECTOR HIGHLIGHTS

### **BUSINESS PROCESS OUTSOURCING**

~	_
	-
	~
	_
	_
	-
	~
	<u> </u>
	_

COMPANY / TICKER		STOCK PRICE	% OF 52 WEEK HIGH	MARKET CAP (\$ MM)	ENTERPRISE VALUE (\$ MM)	ENTEF LTM REVENUE	LTM EBITDA	UE TO NTM EBITDA	P/E
Conduent	CNDT	\$7.50	88.2%	\$1,592.9	\$3,105.9	0.8x	NM	NM	NA
ExlService Holdings	EXLS	\$106.26	97.8%	\$3,555.2	\$3,507.9	3.6x	16.4x	15.7x	37.0x
Genpact	G	\$45.43	92.7%	\$8,509.8	\$9,938.2	2.7x	15.2x	13.1x	28.4x
ModivCare	MODV	\$170.07	92.1%	\$2,384.2	\$2,601.5	1.8x	13.5x	15.1x	NM
Sykes Enterprises	SYKE	\$53.70	99.4%	\$2,137.0	\$2,241.8	1.3x	14.1x	10.6x	32.0x
TTEC	TTEC	\$103.09	91.1%	\$4,827.0	\$5,223.1	2.5x	17.7x	15.5x	33.0x
WNS Global Services	WNS	\$79.87	97.9%	\$3,945.8	\$3,845.1	<b>4.2</b> x	18.7x	14.8x	40.5x

Mean

2.4x

15.9x

14.2x

34.2x

• • •

VALUATION METRICS

DATE CLOSED	BUYER / INVESTOR	TARGET	DESCRIPTION
6/2/2021	CI Capital Partners	Skipjack Supply Chain	Developer of SaaS based logistics platform designed to dissolve the complexity inherent in supply chain and warehouse management applications
5/4/2021	Periscope Equity	Visage	Developer of a telecom expense management software designed to offer complete visibility into any aspect of IT expense infrastructure
5/4/2021	Periscope Equity	Mobile Solutions	Provider of managed mobility management services including cost allocations, inventory management, wireless asset management, and real-time expense management
4/26/2021	Tier1 Financial Solutions	Satuit Technologies	Developer of client relationship management (CRM) and reporting management software designed to manage and implement asset management processes

### **HR SERVICES**

COMPANY / TICKER		STOCK PRICE	% OF 52 WEEK HIGH	MARKET CAP (\$ MM)	ENTERPRISE VALUE (\$ MM)	ENTEF LTM REVENUE	RPRISE VAL LTM EBITDA	UE TO NTM EBITDA	P/E
51job	JOBS	\$77.77	96.6%	\$5,244.6	\$3,714.0	6.6x	22.0x	NA	37.8x
Automatic Data Processing	ADP	\$198.62	<b>99.</b> 1%	\$84,516.4	\$84,980.1	5.8x	22.3x	21.0x	34.5x
Barrett Business Services	BBSI	\$72.61	91.1%	\$549.3	\$434.7	0.5x	9.2x	9.2x	17.1x
DHI Group	DHX	\$3.38	84.7%	\$176.4	\$202.4	1.5x	NA	7.1x	NA
Insperity	NSP	\$90.37	94.4%	\$3,495.1	\$3,407.1	0.8x	15.1x	13.0x	25.5x
Paychex	PAYX	\$107.30	<b>99.1</b> %	\$38,606.5	\$38,471.7	9.5x	23.7x	20.8x	35.4x

DATE CLOSED	BUYER / INVESTOR	TARGET	DESCRIPTION
6/28/2021	EQT Group	Pro Unlimited	Provider of workforce management and HR services including compliance and payroll
6/8/2021	Cross Country Healthcare	Workforce Solutions	Human resources consulting and talent solutions firm focused on addressing the staffing challenges in the home health and home care spaces
6/8/2021	Texas Pacific Group	Talentwave	Provider of independent contractor compliance and payroll services to talent sourcing and recruiting firms

Mean

4.1x

18.5x

14.2x

30.1x

### **INFORMATION SERVICES**

			% OF 52		ENTERPRISE	ENTEF	RPRISE VAL	UE TO	
COMPANY / TICKER		STOCK PRICE	WEEK HIGH	MARKET CAP (\$ MM)	VALUE (\$ MM)	LTM REVENUE	LTM EBITDA	NTM EBITDA	P/E
Copart	CPRT	\$131.83	97.9%	\$31,188.1	\$30,806.4	12.5x	24.9x	22.5x	37.5x
CoStar Group	CSGP	\$82.82	<b>86.9</b> %	\$32,708.6	\$30,143.0	NM	NM	NM	NM
Equifax	EFX	\$239.51	98.7%	\$29,149.0	\$32,801.8	7.5x	23.9x	20.6x	48.4x
FactSet Research Systems	FDS	\$335.61	91.8%	\$12,703.6	\$12,905.9	8.3x	<b>21.8</b> x	22.2x	33.5x
Fair Isaac	FICO	\$502.68	91.8%	\$14,465.6	\$15,292.0	11.5x	38.1x	25.7x	NM
Forrester Research	FORR	\$45.80	96.5%	\$876.1	\$929.9	2.0x	14.4x	15.0x	NM
Gartner	ІТ	\$242.20	99.3%	\$20,847.7	\$23,136.5	5.5x	37.8x	22.8x	NM
Liquidity Services	LQDT	\$25.45	84.8%	\$853.6	\$779.4	3.5x	34.7x	20.3x	NM
Morningstar	MORN	\$257.11	95.2%	\$11,041.8	\$11,178.5	7.7x	23.9x	NA	43.6x
Ritchie Bros. Auctioneers	RBA	\$59.27	75.7%	\$6,536.3	\$7,042.6	4.9x	23.5x	18.8x	37.3x
			·	· · · · · · · · · · · · · · · · · · ·	Mean	7.0x	27.0x	21.0x	40.0x

DATE CLOSED	BUYER / INVESTOR	TARGET	DESCRIPTION
6/24/2021	Windjammer Capital Investors	Cor365 Information Solutions	Provider of secure document and data management solutions including data protection and document services
5/4/2021	Rubicon Technology Partners	Sherpa Software	Developer of information management software designed to locate sensitive data in order to mitigate risk and comply with policies and regulations
4/15/2021	TA Associates Management	Izenda	Developer of self-service custom reporting software for OEM use and embedding, allowing users to analyze data in real-time
4/13/2021	Aquiline Capital Partners, BlackFin Capital Partners	Terrene Labs	Developer of a data platform designed to speed up the insurance application processes by reducing data entry and generating more data collection
4/9/2021	Acorns	Pillar	Developer of a mobile application designed to create a central hub to manage files, contacts, and accounts

# SUB-SECTOR HIGHLIGHTS

## **IT CONSULTING**

COMPANY/TICKER		STOCK PRICE	% OF 52 WEEK HIGH	MARKET CAP (\$ MM)	ENTERPRISE VALUE (\$ MM)	ENTEF LTM REVENUE	RPRISE VAL LTM EBITDA	UE TO NTM EBITDA	P/E
Accenture	ACN	\$294.79	99.0%	\$186,937.1	\$180,922.3	3.8x	21.3x	16.9x	32.9x
Cognizant Technology Solutions	СТЅН	\$69.26	83.7%	\$36,528.5	\$36,085.5	<b>2.</b> 1x	13.1x	10.8x	24.3x
Computer Task Group	СТБ	\$9.67	82.8%	\$148.7	\$138.9	0.4x	9.7x	8.5x	17.6x
Perficient	PRFT	\$80.42	97.5%	\$2,657.6	\$2,809.8	4.4x	NM	19.5x	NM
SYNNEX	SNX	\$121.76	93.3%	\$6,313.5	\$6,220.0	0.3x	7.1x	8.9x	11.9x
					Mean	2.2x	12.8x	12.9x	21.7x

DATE CLOSED	BUYER / INVESTOR	TARGET	DESCRIPTION
6/26/2021	Berkshire Partners	M2 Enterprise Group	Telecommunications consulting agency focused on offering unified communications and contact center services
6/24/2021	Berkshire Partners	PacTech Partners	Provider of vendor-neutral network and communications technology sourcing services for large enterprises
5/6/2021	Veritas Capital	Perspecta	Provider of end-to-end, technology-focused solutions to ensure broader access to customers, capabilities and contract vehicles
4/6/2021	H.I.G. Capital	Upton Hill	Provider of IT consulting and management services for the healthcare industry



### **MARKETING SERVICES**

COMPANY / TICKER		STOCK PRICE	% OF 52 WEEK HIGH	MARKET CAP (\$ MM)	ENTERPRISE VALUE (\$ MM)	ENTEF LTM REVENUE	LTM EBITDA	UE TO NTM EBITDA	P/E
Harte Hanks	PINX: HRTH	\$5.80	82.9%	\$38.7	\$78.3	0.4x	NA	7.8x	NA
The Interpublic Group of Companies	IPG	\$32.49	94.4%	\$12,780.8	\$16,034.1	1.8x	17.5x	9.9x	29.5x
LiveRamp Holdings	RAMP	\$46.85	53.6%	\$3,211.8	\$2,645.2	NM	NA	NM	NA
MDC Partners	MDCA	\$5.85	98.2%	\$459.8	\$1,712.1	1.5x	NA	NA	NA
Omnicom Group	ОМС	\$79.99	92.6%	\$17,204.3	\$19,820.3	1.5x	10.6x	8.5x	17.7x
Publicis Groupe	PAR: PUB	\$64.19	91.9%	\$15,755.8	\$19,358.3	1.6x	8.9x	7.2x	23.7x
Viad	VVI	\$49.85	95.9%	\$1,021.1	\$1,663.1	NM	NA	NM	NA
WPP	WPP	\$13.48	92.5%	\$16,174.1	\$20,494.3	1.3x	NA	8.9x	NA
					Mean	1.3x	12.3x	8.5x	23.6x

lons	DATE CLOSED	BUYER / INVESTOR	TARGET	DESCRIPTION
TRANSACT	6/28/2021	The Blackstone Group	Simpli.fi	Developer of programmatic advertising and agency management software designed to simplify digital advertising through the use of unstructured data
BLE M&A .	4/20/2021	Mountaingate Capital	Three Deep Marketing	Provider of performance marketing services to improve the entire marketing and sales demand chain
NOTAB	4/14/2021	Zigatta	Adweb Solutions	Provider of digital marketing services including data analytics, online CRM, consulting, and sales solutions
	4/3/2021	Mayfair Equity Partners	Buntin Out-of-Home Media	Provider of advertising and marketing services including brand strategy, creative services, media planning, content creation and consumer research

## **PROFESSIONAL STAFFING**

						ENTER	RPRISE VAL	UE TO	
COMPANY / TICKER		STOCK PRICE	% OF 52 WEEK HIGH	MARKET CAP (\$ MM)	ENTERPRISE VALUE (\$ MM)	LTM REVENUE	LTM EBITDA	NTM EBITDA	P/E
Adecco Group	SWX: ADEN	\$68.25	93.9%	\$11,131.5	\$11,891.1	0.5x	14.3x	9.1x	25.5x
AMN Healthcare Services	AMN	\$96.98	99.8%	\$4,583.0	\$5,490.5	2.1x	22.4x	12.3x	36.2x
ASGN	ASGN	\$96.93	87.7%	\$5,156.7	\$5,886.9	1.5x	14.6x	12.4x	25.2x
Cross Country Healthcare	CCRN	\$16.51	87.4%	\$621.9	\$723.8	0.8x	NM	9.9x	NM
Kelly Services	KELYA	\$23.97	88.8%	\$943.8	\$788.2	0.2x	4.8x	7.9x	8.9x
Kforce	KFRC	\$62.93	97.8%	\$1,379.7	\$1,396.1	1.0x	16.3x	12.6x	22.2x
ManpowerGroup	MAN	\$118.91	95.1%	\$6,483.7	\$6,340.0	0.3x	19.3x	10.1x	NM
Randstad	AMS: RAND	\$76.76	96.7%	\$14,119.8	\$14,339.1	0.6x	21.0x	9.2x	30.4x
RCM Technologies	RCMT	\$4.12	33.0%	\$45.7	\$71.5	0.5x	NA	11.2x	NA
<b>Resources Connection</b>	RGP	\$14.36	92.9%	\$471.3	\$475.0	0.7x	18.3x	9.1x	NM
Robert Half International	RHI	\$88.97	96.4%	\$10,034.1	\$9,823.7	2.0x	19.6x	14.2x	30.8x
Staffing 360 Solutions	STAF	\$3.45	17.2%	\$22.5	\$69.4	0.4x	NM	7.8x	NA
TrueBlue	тві	\$28.11	93.7%	\$997.1	\$976.1	0.5x	26.6	11.9x	NM
					Mean	0.8x	17.7x	10.6x	25.6x

DATE CLOSED	BUYER / INVESTOR	TARGET	DESCRIPTION		
6/29/2021	Odyssey Investment Partners	OmniPoint Staffing	Provider of IT staffing services specializing in skilled resources for ERP and infrastructure projects		
6/3/2021	Apollo Global Management	EmployBridge	Provider of staffing and workforce management services designed to meet increasing and complex demands of corporations across the supply chain		
4/1/2021	Odyssey Investment Partners	The Planet Group	Provider of outsourced human capital and consulting services for companies in life sciences, energy and engineering, healthcare, information technology and digital marketing industries		
4/1/2021	MidOcean Partners	IT Works Recruitment	Provider of staffing and recruitment services to the technology market		

## SUB-SECTOR HIGHLIGHTS

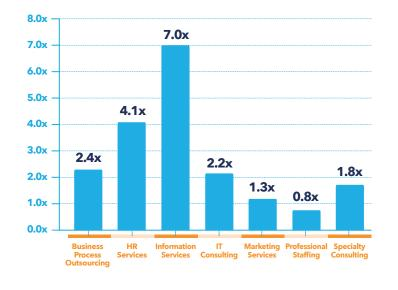
## **SPECIALTY CONSULTING**

COMPANY / TICKER		STOCK PRICE	% OF 52 WEEK HIGH	MARKET CAP (\$ MM)	ENTERPRISE VALUE (\$ MM)	ENTEF LTM REVENUE	RPRISE VAL LTM EBITDA	UE TO NTM EBITDA	P/E
CBIZ	CBZ	\$32.77	93.1%	\$1,741.6	\$2,066.9	2.1x	14.0x	14.2x	19.5x
Charles River Associates	CRAI	\$85.60	94.5%	\$626.8	\$785.6	1.5x	12.1x	13.4x	23.7x
Exponent	EXPO	\$89.21	87.1%	\$4,649.9	\$4,454.2	NM	NM	NM	NM
FTI Consulting	FCN	\$136.61	92.7%	\$4,675.0	\$5,053.8	2.0x	15.0x	14.4	22.7x
Huron Consulting Group	HURN	\$49.15	79.3%	\$1,109.7	\$1,425.7	1.7x	NM	14.2x	NM
Maximus	MMS	\$87.97	91.6%	\$5,407.7	\$5,762.7	1.5x	12.6x	9.4x	20.0x
The Hackett Group	нскт	\$18.02	95.1%	\$543.0	\$497.4	2.1x	NM	9.6x	NM
					Mean	1.8x	13.4x	12.5x	21.5x

DATE CLOSED	BUYER / INVESTOR	TARGET	DESCRIPTION		
6/7/2021	Great Hill Partners	Eloomi	Provider of a learning and performance management platform designed to enable human resources and business units to achieve their goals		
6/7/2021	System One Holdings	Quadel Consulting and Training	Provider of training, consulting and management services to the housing industry		
4/11/2021	Stone Point Capital	The Evanston Group	Life sciences consulting firm serving the biotechnology and pharmaceutical industry		
4/5/2021	Five Arrows Capital Partners	The Futures Health Group	Provider of therapeutic and behavioral educational services to fulfill affordable special education and clinical service delivery needs		

### MARKET OVERVIEW

### **Enterprise Value to Revenue**



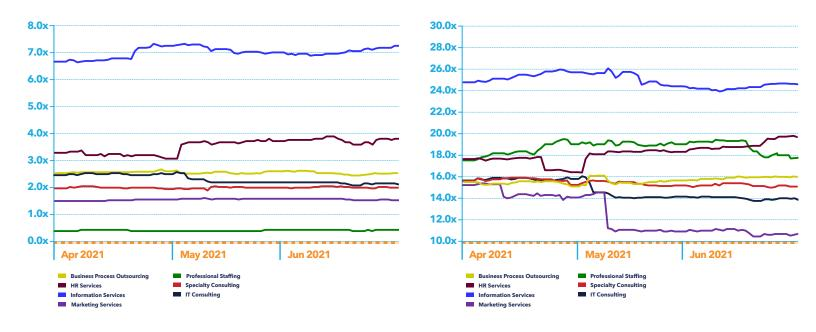
# +25.0x 27.0x 20.0x 18.5x 17.7x 15.9x 15.0x 12



### **Enterprise Value to EBITDA**

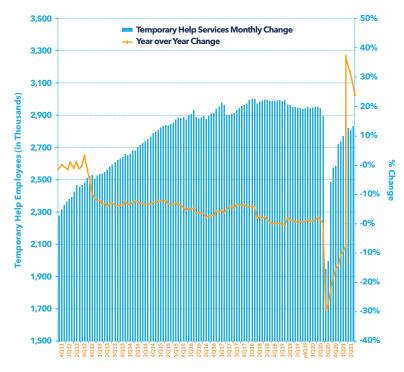
### Business Services Sectors: Total Enterprise Value / Revenue

### Business Services Sectors: Total Enterprise Value / EBITDA



\*Please see the "Notes" section at the end of this report regarding the public companies chosen for the "SOLIC Business Services Sector Index ("SBSS Index")"

### MARKET OVERVIEW



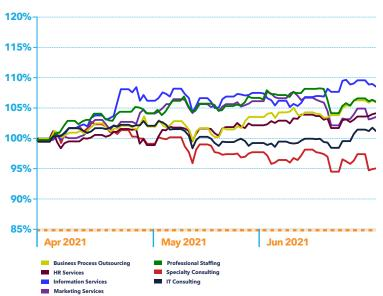
### **Temporary Help Services Trends**



### SOLIC Business Services Sector Index ("SBSS Index")



### SOLIC Business Services Sector Index ("SBSS Index") - Detailed



\*Please see the "Notes" section at the end of this report regarding the public companies chosen for the "SOLIC Business Services Sector Index ("SBSS Index")"

### Net Change in U.S. Employment

## NOTES

#### SOURCES

Sources: PitchBook, Bloomberg, Bureau of Labor Statistics, company 10-K, 10-Q and 8-K SEC filings, annual reports, press releases, and others as indicated.

Any public companies chosen for the "SOLIC Business Services Sector Index ("SBSS Index")" are companies commonly used for industry information to show performance within a sector. They do not include all public companies that could be categorized within the sector and were not created as benchmarks; they do not imply benchmarking and do not constitute recommendations for a particular security and/or sector. The charts and graphs used in this report have been compiled by SOLIC Capital Advisors solely for purposes of illustration.



SOLIC Capital Advisors publishes a series of reports analyzing relevant trends and news for selected industries. To view all of quarterly industry reports or to make changes to your subscription(s), please go to soliccapital.com/SOLIConnect Thank you for your interest.

#### **LEADERSHIP TEAM**

**Edward R. Casas** Chairman & CEO Senior Managing Partner

**Neil F. Luria** Head of Restructuring Senior Managing Director

**Gregory F. Hagood** Head of Investment Banking Senior Managing Director

LIC

Robert E. Annas Senior Managing Director

Matthew E. Rubin Senior Managing Director

Sam Barhoumeh Managing Director

Matthew M. Caine Managing Director

Mary Missbach Dressler Managing Director Meg Finnegan Managing Director

**Greg Kilfoy** Managing Director

George N. Koutsonicolis Managing Director

Raoul Nowitz Managing Director

S. Waite Popejoy Managing Director

Jeremy Stillings Managing Director

SOLIC Capital Advisors ("SOLIC") is a leading financial advisory firm providing restructuring, investment banking and distressed asset support services to companies, lenders, institutional investors, the legal community and other creditor constituencies. SOLIC provides creative solutions to complex challenges by combining market knowledge with deep industry expertise to realize value and deliver results for our clients. SOLIC's multi-disciplinary team has successfully led over 600 mandates, involving nearly \$160 billion in capitalization, across a wide array of industry sectors, creating significant stakeholder value.

Our firm offers a comprehensive suite of services to assist our clients including: SOLIC Capital Advisors (financial advisory), SOLIC Capital, LLC (FINRA Registered Broker/Dealer), SOLIC Capital Management (asset management services and Registered Investment Advisor - RIA), and SOLIC Capital Partners (principal investing).

# RESTRUCTURING • INVESTMENT BANKING • DISTRESSED ASSET SUPPORT SERVICES www.soliccapital.com | 847.583.1618 OFFICE LOCATIONS Atlanta | Chicago | Orlando

SOLIC gathers its data from sources it considers reliable. However, it does not guarantee the accuracy or completeness of the information provided within this publication. Any opinions presented reflect the current judgment of the authors and are subject to change. SOLIC makes no warranties, expressed or implied, regarding the accuracy of this information or any opinions expressed by the authors. (Officers, directors and employees of SOLIC and its subsidiaries may have positions in the securities of the companies discussed.) This publication does not constitute a recommendation with respect to the securities of any company discussed herein, and it should not be construed as such. SOLIC or its affiliates may from time to time provide investment banking or related services to these companies. Like all SOLIC employees, the authors of this publication receive compensation that is affected by overall firm profitability.

#### ©2021 SOLIC Capital Advisors, LLC. All rights reserved.

Investment banking, private placement, merger, acquisition and divestiture services offered through SOLIC Capital, LLC. Member FINRA/SIPC. SOLIC Capital Management, LLC is a Registered Investment Adviser in the State of Illinois. SOLIC is not a certified public accounting firm and does not provide audit, attest, or public accounting services.